


# WHERE TO START?



Choose the FLATSCAN 3D SW for your SWING DOOR

### Choose your kit /////

The LZR®-FLATSCAN 3D SW

is available in different packages, and different colours.

Do you want to secure a one-leaf door? A double swing? Do you want full coverage?

Go through our different packages to find the one that fits your application and discover our range accessories.





#### LZR®-FLATSCAN 3D SW KIT





#### LZR®-FLATSCAN 3D SW RIGHT

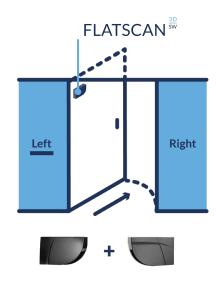
### LZR®-FLATSCAN 3D SW LEFT

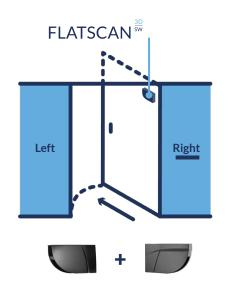




## Choose your (mixed) kit











#### LZR®-FLATSCAN SW PACK 3D LEFT

#### LZR®-FLATSCAN SW PACK 3D RIGHT





### Any accessories?

Some accessories enhanced the experience of the LZR®-FLATSCAN 3D SW.

Need a discreet solution for glass doors? You might want to choose the glass door accessory. Make no compromise: choose safety AND design.

The LZR®-FLATSCAN 3D SW has an additional output dedicated to the opening of the door.

Multiple virtual opening buttons can be placed everywhere in the detection field to intentionally open the door.

We've created a series of stickers to make them visible.

#### **GLASS DOOR ACCESSORY**



02.0768 00000-0042



02.0768 00000-0043



02.0768 00000-0044

#### VIRTUAL OPENING BUTTON LABEL



02.0768 00000-0063



02.0768 00000-0065



02.0768 00000-0064



02.0768 00000-0066

