

**APPLICATIONS** 

DESCRIPTION

range of 9.9 m x 9.9 m.

\_\_\_\_

Safety sensor for industrial doors



# CONFORMITY



# VIDEO



Discover the product video on our youtube channel **BEA Sensors Europe** https://bit.ly/2VV6fsJ



**TECHNOLOGY** 

Laser

The **LZR®-I100 / I110** works according to the principle of time of flight. This high-precision technology and the dynamic orientation of the LASER beams on 4 planes offer optimal safety in the door threshold and its proximity. The sensor is adapted to industrial environments and has a max. detection

**Two seperate detection areas** Safety at the opening and the closing of the door thanks to 2 separate detection areas.



**Optimized for industrial environments** IP65, 10 m cable, filters door vibrations and environmental interferences.



Virtual opening buttons Possibility to create 2 virtual push buttons to open the door.



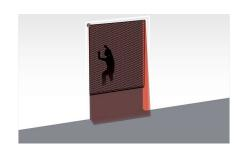
Alternative Replaces the current solutions such as contact edges, light beams and lightgrids.

## **APPLICATIONS**



Premium safety solution for industrial doors

### ACCESSORIES



• LZR-i100 : max. detection range 9.9 m x 9.9 m

• LZR-i110 : max. detection range 5 m x 5 m




On rolling doors

VERSIONS

On folding doors




Universal remote control for the adjustments of our sensors



#### **INSTALLATION**

- Easy positioning of the detection field thanks to 3 visible LASER beams.
- Automatic teach-in of the door dimensions.
- Various settings via BEA's remote control.
- Cable of 10 m provided.

## **TECHNICAL SPECIFICATIONS**



Technology	LASER scanner, time-of-flight measurement
Max. detection range	
LZR-I100	9.9 m × 9.9 m
LZR-I110	5 m x 5 m
Emission characteristics	
IR LASER (CLASS 1)	Wavelength 905 nm; output power <0.10 mW
Red visible LASER (CLASS 2)	Wavelength 635 nm; output power <1 mW
Supply voltage	10-35V DC @ sensor terminal
Power consumption	< 5 W
Response time	Typ. 20 ms; max. 80 ms
Output	2 electronic relays ( galvanic isolation - polarity free )
Max. switching voltage	35V DC / 24V AC
Max. switching current	80 mA (resistive)
Dimensions	125 mm (L) × 93 mm (D) × 70 mm (H) ( mounting bracket + 14 mm )
Material / Colour	PC/ASA - Black / White
Protection degree	IP65
Temperature range	-30 °C to +60 °C if powered
Vibrations	< 2 G
Norm conformity	EN 12453: 2000 chapter 5.1.1.6, chapter 5.5.1 Safety device E ; EN 12978: 2009 ; EN ISO 13849-1: 2008 PI "d"/ CAT2 ; EN 60529: 2001 ; IEC 60825-1: 2007 ; EN 60950-1: 2005 ; EN 61000-6-2: 2005 ; EN 61000-6-3: 2006 ; IEC 61496-1: 2009 ; EN 61496-3: 2008 ESPE Type 2 ; EN 62061: 2005 SIL 2 ; DIN 18650-1: 2010 Chapter 5.7.4

**DISCLAIMER** Information is supplied upon the condition that the persons receiving it will make their own determination as to its suitability for their purposes prior to use. In no event will BEA be responsible for damages of any nature whatsoever resulting from the use of or reliance upon information from this document or the products to which the information refers. BEA has the right without liability to change descriptions and specifications at any time.

WWW.BEASENSORS.COM



A Halma company