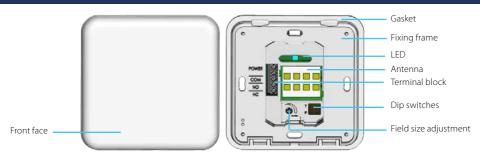
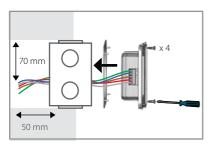
MAGIC SWITCH

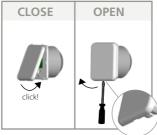
CONTACTLESS KNOWING ACT SENSOR FOR AUTOMATIC DOORS

DESCRIPTION



INSTALLATION



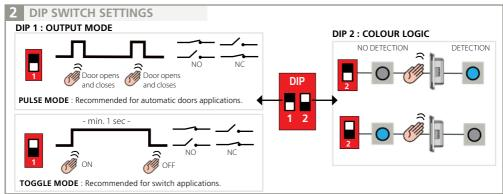




ADJUSTMENTS







Door remains open after

detection/activation.

Wrong output mode.

Incorrect wiring / connection.

4			
;	=	۲	
Ļ			

TROUBLESHOOTING				
Door does not open even when moving the hand towards the sensor.	Bad or no power supply.	Check power supply. If LED switches on or flashes, power connection is OK.		
	Detection range is too short.	Adjust the detection range.		
		Remove any metal plates in front of the sensor.		
	Incorrect wiring / connection.	Check wiring and relay connection.		
Sensor stays in detection.	The environment influences the good functioning of the sensor.	Remove any moving object around the sensor.		
	Incorrect wiring / connection.	Check wiring and relay connection.		

Switch the output mode to PULSE.

Check wiring and relay connection.

TECHNICAL SPECIFICATIONS	
Technology	Microwave motion sensor
Radiated frequency	24.150 GHz
Radiated power	< 20 dBm EIRP
Radiated power density	< 5mW/cm ²
Detection range (hand)	+/- 10 to 60 cm if movement towards sensor at 90° (adjustable)*
Detection mode	Motion (bidirectional)
Speed of target to create detection	Min. 5Hz or +/- 3cm/s, Max. 200Hz or +/- 1.2m/s
Supply voltage**	12 - 24V AC +/- 10% (50 - 60 Hz) 12 - 24V DC +30% / - 10%
Power consumption	< 1.5W
Output** Max. voltage Max. current Max. switching power	Relay with switch-over contact (voltage free) 60V DC / 30 VAC 1A (resistive) 15W
Output hold time	0.5s (in PULSE mode)
Temperature range	-20°C to +55°C
Degree of protection	IP54 with front face and gasket mounted on a smooth surface
Material	PC
Wiring cable	Stranded cable up to 16 AWG - 1.5mm ²

- * An adjustment of the detection field below 10 cm is possible but the detection capability of the sensor can not be guaranteed.
- ** External electrical sources must be within specified voltages, max 15W and ensure double insulation from primary voltages.

Technical specifications are subject to changes.

BEA SA | LIEGE Science Park | ALLÉE DES NOISETIERS 5 - 4031 ANGLEUR [BELGIUM] | T +32 4 361 65 65 | F +32 4 361 28 58 | INFO@BEA.BE | WWW.BEASENSORS.COM



BEA hereby declares that the Magic Switch is in compliance with European Directives 2014/53/EU (RED) and 2011/65/EU (RoHS).

The full text of the EU declaration of conformity is available on our website. This product should be disposed of separately from unsorted municipal waste.

